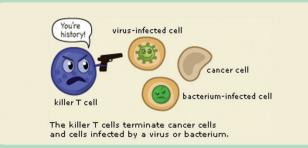
T Cells cont.

The Complement System cont ...



The killer T cell is specialized in attacking cells of the body infected by viruses and sometimes also by bacteria. It can also attack cancer cells. The killer T cell has receptors that are used to search each cell that it meets. If a cell is infected, it is swiftly killed. Infected cells are recognized because tiny traces of the intruder, antigen, can be found on their surface

B Cells

The **B** lymphocyte cell searches for antigen matching its receptors. If it finds such antigen it connects to it, and inside the B cell a triggering signal is set off. The B cell now needs proteins produced by helper T cells to become fully activated. When this happens, the B cell starts to divide to produce clones of itself. During this process, two new cell types are created, plasma cells and B memory cells.

The plasma cell is specialized in producing a specific protein, called an antibody that will respond to the same antigen that matched the B cell receptor. Antibodies are released

from the plasma cell so that they can seek out intruders and help destroy them. Plasma cells produce antibodies at an amazing rate and can release tens of thousands of antibodies per second.

When the Y-shaped antibody finds a matching antigen, it attaches to it. The attached antibodies serve as an appetizing coating for eater cells such as the macrophage. Antibodies also neutralize toxins and incapacitate viruses. preventing them from infecting new cells. Each branch of the Y-shaped antibody can bind to a different antigen, so while one branch binds to an antigen on one cell, the other branch could bind to another cell - in this way pathogens are gathered into larger groups that are easier for phagocyte cells to devour. Bacteria and other pathogens covered with antibodies are also more likely to be attacked by the proteins from the complement system.

The **Memory Cells** are the second cell type produced by the division of B cells. These cells have a prolonged life span and can thereby "remember" specific intruders. T cells can also produce memory cells with an even longer life span than B memory cells. The second time an intruder tries to invade the body, B and T memory cells help the immune system to activate much faster. The invaders are wiped out before the infected human feels any symptoms. The body has achieved immunity against the invader.

Conclusion

Although rather long and complex, this is just a glimpse of the immune system and the intricate ways in which its various parts interact



Did you know

'Immunity is a fascinating subject that still conceals many secrets. When the immune system is fully understood, it will most likely hold the key to ridding humankind of many of its most feared diseases."

About IDFNZ - A New Zealand not for profit To view more information about this and to organisation and registered charity supporting patients affected by Primary Immune Deficiency Disorders(PID) and PID bone marrow, Liver and requiring transplants visit our website www. Bowel transplant children.

The Investigate Immunity Series of information Schools or individuals wanting to support the components function.



learn how IDFNZ and Kids Foundation assists sick children affected by immune disorders or idfnz.org.nz.

sheets have been created for schools as a free work of IDFNZ / KIDS Foundation are invited curriculum resource promoting interest in the to participate in our ALL4Good Schools human immune system and how the various supporting KIDS programme and competitions.

> Visit www.idfnz.org.nz to view details and order a free registration pack for your school.

PO Box 75076, Manurewa, Manukau 2243 Auckland. Like KIDS Foundation ALL4Good on Facebook www.facebook.com/kidsfoundationnz



Learn more about how the body protects itself from germs. What is the Body's alarm system? What are the body's defences? How do they work?

We are surrounded by billions of bacteria and viruses. a sea of stomach acid that kills most of them. To many of them, a human being is like a walking But in spite of our fantastic defences, hostile invaders smorgasbord, offering nearly limitless resources that still manage to get through. Some enter along with our they can use for energy and reproduction. Luckily for food, while others may sneak in via the nose. And, as us, getting into the human body is not an easy task! we all know, many things can break through our skin. From the point of view of these tiny organisms, a human In everyday life we often receive cuts or scrapes, and is a bit like a fortress. The skin is thick and very hard to every time this happens we face the risk of a full-scale penetrate. In addition, the skin also produces a variety invasion from bacteria or viruses. What is the magic, of substances that are harmful to invaders. Openings then, that keeps us healthy most of the time? such as the eyes, nose, and mouth are protected by When we receive a cut, and when invaders enter fluids or sticky mucus that capture harmful attackers. the body, cells are destroyed. The dying cells trigger The respiratory tract also has mechanical defences an automatic response called inflammation, which in the form of cilia, tiny hairs that remove particles. includes dilated blood vessels and increased blood flow. Intruders that get as far as the stomach are up against



Did you know

" An inflammation is the body's equivalent to a burglar alarm. Once it goes off, it draws defensive cells to the damaged area in great numbers. Increased blood flow helps defensive cells reach the place where they're needed. It also accounts for the redness and swelling that occur."







Be a detective

The Immune System

Educational content reproduced with permission of NobelPrize.org



Immune Cells - The Defence

cells. They are part of a highly effective defence force called quantities in the bone marrow. There are a wide variety of the immune system. The cells of the immune system work immune cells, each with its own strengths and weaknesses. together with different proteins to seek out and destroy Some seek out and devour invading organisms, while others anything foreign or dangerous that enters our body. It takes destroy infected or mutated body cells. Yet another type some time for the immune cells to be activated - but once has the ability to release special proteins called antibodies they're operating at full strength, there are very few hostile that mark intruders for destruction by other cells. organisms that stand a chance.

The defensive cells are more commonly known as immune Immune cells are white blood cells produced in huge

bacteria that have human hosts produce toxins (poisons)

that damage the body. Not all bacteria are harmful, though.

Some are neutral and many are even desirable as they fulfil

Bacteria are complete organisms that reproduce by cell

division. Viruses, on the other hand, cannot reproduce on

their own. They need a host cell. They hijack body cells of

humans or other species, and trick them into producing

the host cell is destroyed during the process.

important functions in the body.



Did you know

"The really cool thing about the immune system is that it has the ability to "remember" enemies that it has fought in the past. If the immune system detects a "registered" invader, it will strike much more guickly and more fiercely against it. As a result, an invader that tries to attack the body a second time will most likely be wiped out before there are any symptoms of disease. When this happens, we say that the body has become immune."

Bacteria and Viruses: Our Main Enemies



A virus needs a host cell to reproduce.

Now that you know a bit about our defences, let's take a closer look at our primary enemies. Bacteria and viruses are the organisms most often responsible for attacking our bodies.

Most bacteria are free living, while others live in or on new viruses that can then invade other cells. Frequently, other organisms, including humans. Unfortunately, many

Pathogens and Antigens



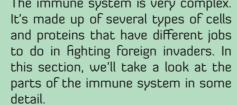
Did you know


"In daily life we might speak of viruses, bacteria, and toxins. However, when reading about the immune system you'll often come across the words antigen and pathogen. An antigen is a foreign substance

that triggers a reaction from the immune system. Antigens are often found on the surfaces of bacteria and viruses. A pathogen is a microscopic organism that causes sickness. Hostile bacteria and viruses are examples of pathogens."

The Immune System: in More Detail

The immune system is one of nature's more fascinating The immune system is very complex. inventions. With ease, it protects us against billions of It's made up of several types of cells bacteria, viruses, and other parasites. Most of us never and proteins that have different jobs reflect upon the fact that while we hang out with our to do in fighting foreign invaders. In friends, watch TV, or go to school, inside our bodies, our this section, we'll take a look at the immune system is constantly on the alert, attacking at the parts of the immune system in some first sign of an invasion by harmful organisms.





pathogen (bacteria)

The Immune System: in More Detail cont ...

The Complement System as the lymph nodes, spleen, and thymus. There are two main types of lymphatic cells, T cells and B cells. The lymphatic The first part of the immune system that meets invaders system also involves a transportation system - lymph such as bacteria is a group of proteins called the complement vessels - for transportation and storage of lymphocyte system. These proteins flow freely in the blood and can cells within the body. The lymphatic system feeds cells into quickly reach the site of an invasion where they can react the body and filters out dead cells and invading organisms directly with antigens - molecules that the body recognizes such as bacteria. as foreign substances. When activated, the complement On the surface of each lymphatic cell are receptors that proteins can

- trigger inflammation
- attract eater cells such as macrophages to the area
- coat intruders so that eater cells are more likely to devour them
- kill intruders

Phagocytes

In your body, each single receptor equals a hand in search of its "apple." The lymphocyte cells travel through your body until they find an antigen of the right size and shape to match their specific receptors. It might seem limiting that the receptors of each lymphocyte cell can only match one This is a group of immune cells specialized in Anding specific type of antigen, but the body makes up for this and "eating" bacteria, viruses, and dead or injured body by producing so many different lymphocyte cells that the cells. There are three main types, the granulocyte, the immune system can recognize nearly all invaders. macrophage, and the dendritic cell.

The granulocytes often take the first stand during an

infection. They attack any invaders in large numbers, and "eat" until they die. The pus in an infected wound consists chiefly of dead granulocytes. A small part of the granulocyte community is specialized in attacking larger parasites such as worms.



The macrophages ("big eaters") are slower to respond to

invaders than the granulocytes, but they are larger, live longer, and have far greater capacities. Macrophages also play a key part in alerting the rest of the immune system of invaders. Macrophages start out as white blood cells called monocytes. Monocytes that leave the blood stream turn into macrophages.



The dendritic cells are "eater" cells and devour intruders,

like the granulocytes and the macrophages. And like the macrophages, the dendritic cells help with the activation of the rest of the immune system. They are also capable of filtering body fluids to clear them of foreign organisms and particles.



Lymphocytes - T cells and B cells

The Lymphatic System

The receptors match only one specific antigen.

White blood cells called lymphocytes originate in the bone marrow but migrate to parts of the lymphatic system such



Get 'em!

bacteria

enable them to recognize foreign substances. These receptors are very specialized - each can match only one specific antigen.

To understand the receptors, think of a hand that can only grab one specific item. Imagine that your hands could only pick up apples. You would be a true apple-picking champion - but you wouldn't be able to pick up anything else.

T cells

T cells come in two different types, helper cells and killer cells. They are named T cells after the thymus, an organ situated under the breastbone. T cells are produced in the bone marrow and later move to the thymus where they mature.

Helper T cells are the major driving force and the main regulators of the immune defence. Their

primary task is to activate B cells and killer T cells. However, the helper T cells themselves must be activated. This happens when a macrophage or dendritic cell, which has



eaten an invader, travels to the nearest lymph node to present information about the captured pathogen.

The phagocyte displays an antigen fragment from the invader on its own surface, a process called antigen presentation. When the receptor of a helper T cell recognizes the antigen, the T cell is activated. Once activated, helper T cells start to divide and to produce proteins that activate B and T cells as well as other immune cells.

